

Market Movement from 15th Nov 2021 to 20th Nov 2021.

- Another volatile week on NY cotton future market. US future market shot up on news of possibility of India export ban but after cotton stake holders indecisive meeting with Union Textile minister market lowered to previous levels. Overall NY December gained 153 point and March gained 135 points during the week.
- With just only 194 bales certified stock December now going to notice period. March is lead month now and major volume in March contract.
- Export sales for week was disappointing of just 1,57,000 in which China's share was the lowest. Also, very low shipment of just 84,400 bales. But market ignored lower sales and shipment and extended the gain.
- Indian market was in downtrend first time in new season. with government's effort to call all textile value chain and warn all stake holders to do fair practice in trade, not to hoard and avoid government intervention. Indian ginners were in long position has liquidate big quantity so despite international market was stable to firm.
- In India arrivals have to peak but due to disparity ginners stay side way so in full season looks activity are slows.
- Indian arrivals are near 1,50,000 to 1,70,000 bales while Gujarat arrival is near 45,000 bales a day
- November shipment is due so exporters are active in buying.
- Due to softened yarn price and huge fund requirement mill purchase is slow.
- Hope for stable price coming week.



Gujarat District wise Cotton Sowing

Kutch	546	Saurashtra	15,603
Kutch	546	Surendranagar	3,347
		Rajkot	1,982
North Gujarat	1,948	Jamnagar	1,294
Banarsakantha	399	Porbandar	41
Patan	462	Junagadh	346
Mehsana	322	Amreli	3,019
Sabarkantha	423	Bhavnagar	2,227
Gandhinagar	204	Morbi	1,812
Aravali	138	Botad	1,382
		Gir Somnath	111
Middle Gujarat	2,959	Devbhumi Dwarka	42
Ahmedabad	975		
Anand	14	South Gujarat	1,484
Kheda	136	Surat	45
Panchmahal	126	Narmada	535
Dahod	3	Bharuch	796
Vadodara	749	Dang	0
Mahisagar	73	Navsari	0
Chota Udaipur	881	Valsad	0
		Tapi	109
TOTAL			22,540
TOTAL (Last Year)			22,792



GUJCOT TRADE ASSOCIATIONWEEKLY REPORT20-Nov-2021

Global

US Weekly Export Sales

- Net UPLAND sales of 136,700 RB for 2021/2022 were up 7 percent from the previous week, but down 46 percent from the prior 4-week average.
- Increases were primarily for Vietnam (40,400 RB, including 600 RB switched from Thailand, 200 RB switched from Japan, and 100 RB switched from China), Turkey (30,800 RB, including 4,400 RB switched from Vietnam), China (13,500 RB), Nicaragua (13,200 RB, including 8,800 RB switched from Vietnam), and Indonesia (6,500 RB).
- Net UPLAND sales of 7,200 RB for 2022/2023 were reported for Turkey (4,400 RB) and Colombia (2,800 RB).

US Export Sales	11-Nov-2021			
Marketing Year 2021-22				
Upland Gross Sales	1,39,400			
Cancellation	2,700			
Net Upland Sales	1,36,700			
PIMA Gross Sales	20,600			
Cancellation	0			
Net PIMA Sales	20,600			
Total Gross Sales	1,60,000			
Total Cancellation	2,700			
Total Net Sales	1,57,300			
Shipme	ents			
UPLAND	77,900			
PIMA	6,500			
Total Shipment	84,400			
Marketing Ye	ar 2022-23			
Net Upland Sales	7,200			
Net PIMA Sales	0			
Total Net Sales	7,200			
All Figures in US	Running Bale			

- UPLAND Exports of 77,900 RB were down 11 percent from the previous week and 24 percent from the prior 4-week average.
- The destinations were primarily to Mexico (30,200 RB), China (20,500 RB), Vietnam (6,500 RB), Pakistan (6,300 RB), and Thailand (2,100 RB).
- Net PIMA sales totalling 20,600 RB were up noticeably from the previous week and up 17 percent from the prior 4-week average.
- Increases were primarily for Peru (8,200 RB), India (8,100 RB), Turkey (1,300 RB), Germany (1,100 RB), and China (900 RB).
- PIMA Exports of 6,500 RB were down 32 percent from the previous week, but up 6 percent from the prior 4-week average.
- The destinations were to India (4,900 RB), Italy (1,100 RB), Taiwan (400 RB), and Thailand (100 RB)



WEEKLY REPORT 20-Nov-2021

Gujarat Spot Rate Weekly Changes						
Variety	Staple	Mic.	c. 06-11-21 13-11-2:	13-11-21	Change	Change (in Per.)
	Length				w/w	w/w
Shankar 6	29 mm	3.8	66,650	65,150	-1,500	-2.30%
V-797	V-797 13 % Trash		40,050	37,400	-2,650	-7.09%
MCX Spot Rate	MCX Spot Rate			31,690	-850	-2.68%
USD-INR Excha	ange		74.43	74.24	-0.19	-0.26%

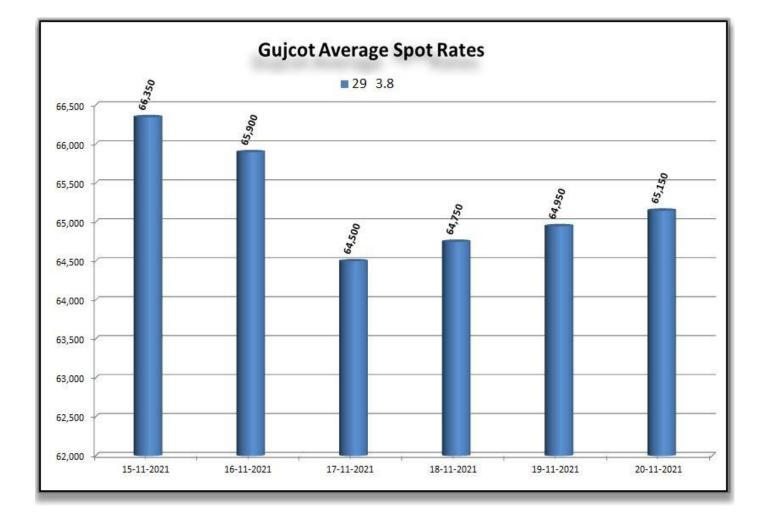
Average Rate of Last week						
			Price	Range		
Variety	Staple Length	Mic.	Low	High	Average Of 6 Days	
Shankar 6	29	3.8	64,500	66,350	65,242	
Shankar 6	28.5	3.7	No Quote	No Quote	No Quote	
Shankar 6	28	3.6	No Quote	No Quote	No Quote	
Shankar 6	27	3.2	No Quote	No Quote	No Quote	
Shankar 6	26	3.0	No Quote	No Quote	No Quote	
V-797 13% Trash			37,500	65,300	43,000	
MCX Spot Rate			31,590	32,180	31,823	
USD	Exchange Rate		74.23	74.48	74.31	

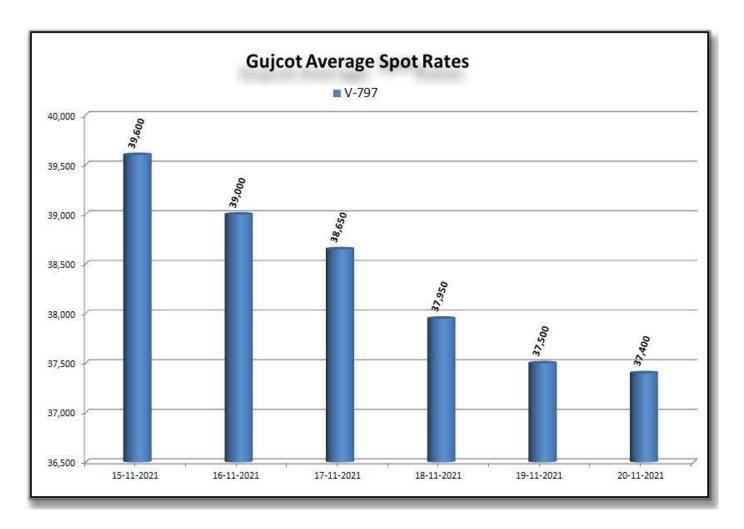
Rate Of Last Week						
Date	29 3.8	V-797	MCX Spot Rate	USD-INR Exchange		
15-11-2021	66,350	39,600	32,180	74.48		
16-11-2021	65,900	39,000	32,100	74.37		
17-11-2021	64,500	38,650	31,590	74.27		
18-11-2021	64,750	37,950	31,690	74.23		
19-11-2021	64,950	37,500	31,690	74.24		
20-11-2021	65,000	65,300	31,690	74.24		



WEEKLY REPORT

20-Nov-2021



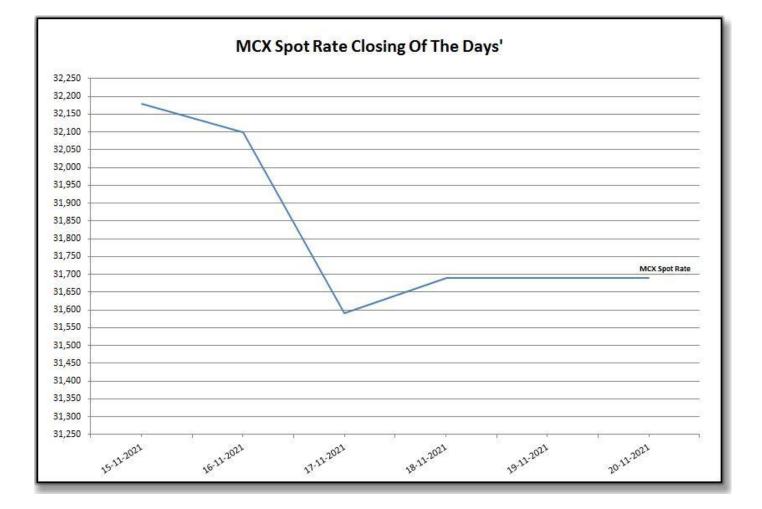


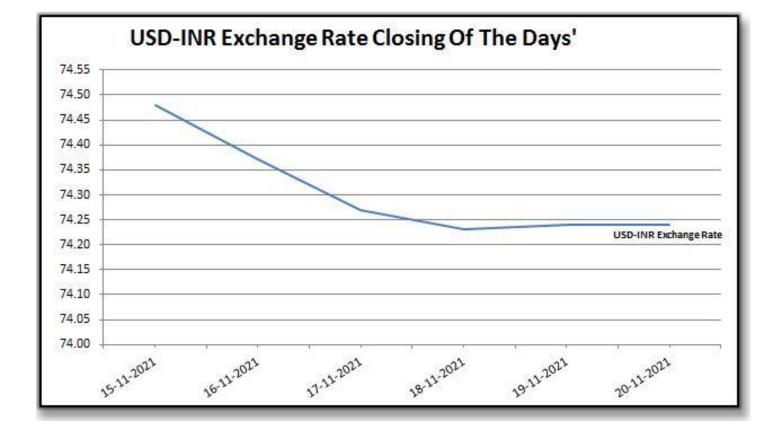


GUJCOT TRADE ASSOCIATION

WEEKLY REPORT

20-Nov-2021

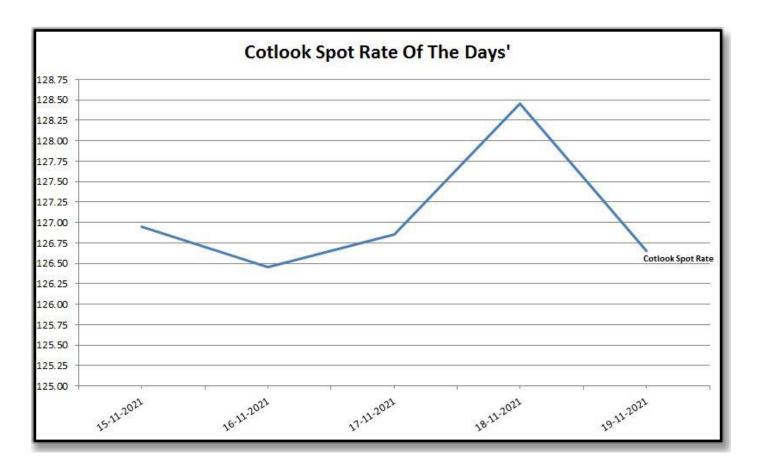


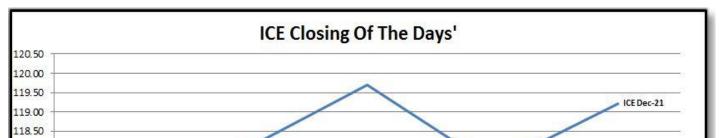


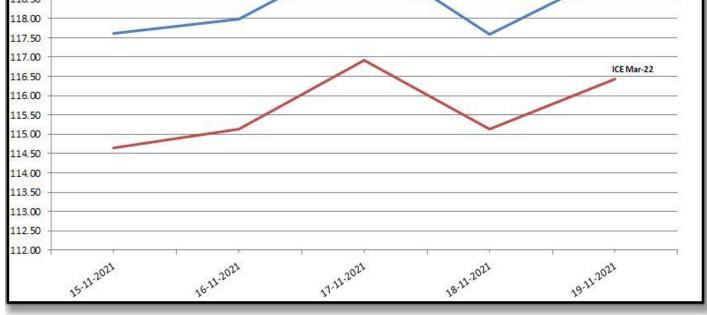
ade A

WEEKLY REPORT 20-Nov-2021

Foreign Indices						
Date	Cotlook	I	CE			
	Spot Rate	Dec-21	Mar-22			
15-11-2021	126.95	117.62	114.64			
16-11-2021	126.45	117.98	115.13			
17-11-2021	126.85	119.70	116.92			
18-11-2021	128.45	117.59	115.14			
19-11-2021	126.65	119.22	116.43			





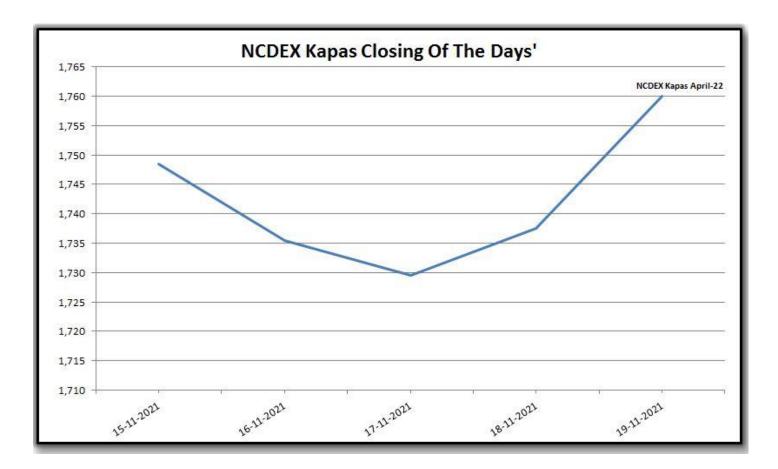


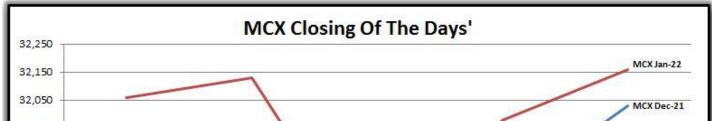
www.gujcot.com

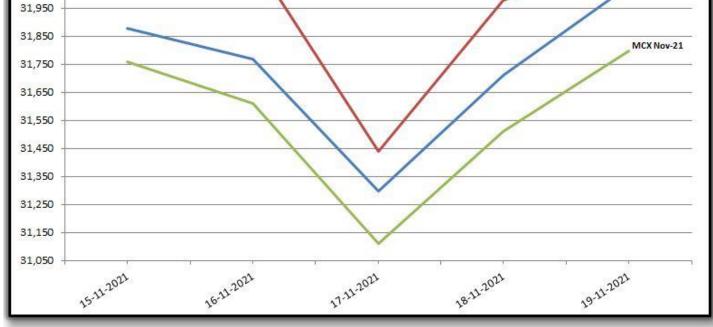
Supervisional States of the second se

WEEKLY REPORT 20-Nov-2021

Indian Indices						
	NCDEX Kapas		МСХ			
Date	April	Oct-21	Nov-21	Dec-21		
15-11-2021	1748.50	31,760	31,880	32,060		
16-11-2021	1735.50	31,610	31,770	32,130		
17-11-2021	1729.50	31,110	31,300	31,440		
18-11-2021	1737.50	31,510	31,710	31,980		
19-11-2021	1760.00	31,800	32,030	32,160		





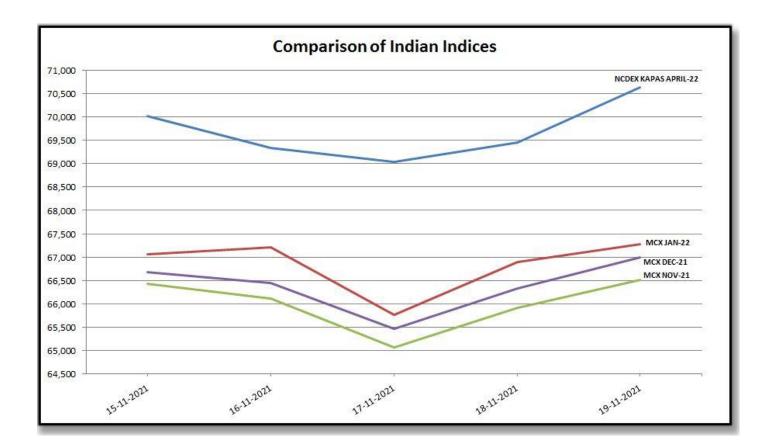


www.gujcot.com



Indian Indices in Candy Rate					
Data	NCDEX Kapas		МСХ		
Date -	April	Aug-21	Oct-21	Nov-21	
15-11-2021	70,022	66,432	66,683	67,060	
16-11-2021	69,342	66,119	66,453	67,206	
17-11-2021	69,028	65,073	65,470	65,763	
18-11-2021	69,447	65,909	66,328	66,893	
19-11-2021	70,623	66,516	66,997	67,269	

Remark :- For NCDEX Kapas we have taken seed rate 700/20 Kg to convert in Candy.

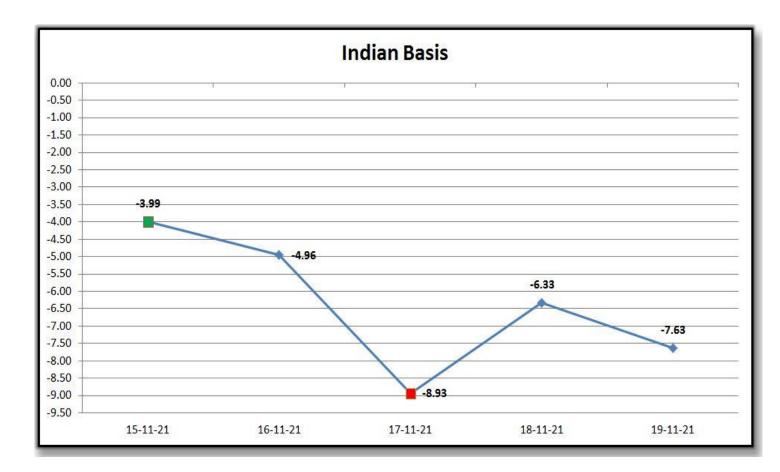




GUJCOT TRADE ASSOCIATION

WEEKLY REPORT 20-Nov-2021

Indian Basis							
DATE	29 MM	USD-INR	CENTS/LB	ICE DEC	BASIS		
15-11-21	66,350	74.48	113.63	117.62	-3.99		
16-11-21	65,900	74.37	113.02	117.98	-4.96		
17-11-21	64,500	74.27	110.77	119.70	-8.93		
18-11-21	64,750	74.23	111.26	117.59	-6.33		
19-11-21	64,950	74.24	111.59	119.22	-7.63		





WEEKLY REPORT 20-Nov-2021

IN THE WEEK AHEAD

- Friday at 2:30 p.m. Central Commitments of Traders
- Monday at 3:00 p.m. Central Crop Progress and Condition
- Thursday at 7:30 a.m. Central Export Sales Report
- Thursday at 11:00 a.m. Central WASDE
- Thursday at 11:00 a.m. Central Crop Production
- Thursday at 2:30 p.m. Central Cotton-On-Call

One stop solution for all cotton related reports and information.

Visit <u>https://www.gujcot.com</u>. It's updated every day in real time.

You can view

- Gujarat Daily Spot Rate at 5:30 pm and Historical Data
- Gujarat Latest Pressing Report and Historical Data
- Daily Weather Report
- Cotton Advisory Board Balance sheet and Area, Production, Yield reports from cotton season 1991-1992 to 2017-2018 estimate available from Menu->Reports
- All Historical Gujcot Weekly Reports Menu->Reports
- All India Cotton Sowing data
- Gujarat Cotton Sowing District wise Report
- US Export Sales Report
- US Crop Progress Report
- China Cotton Auction Update
- International Cotton Indices and Spot Rates.
- USDA WASDE Report
- ICE Cotton On Call Report
- And All other National & International reports and upcoming events

Report Sponsors:

Click on Sponsor's Logo to visit Sponsor's Website





Dharmdeep Commodities Pvt. Ltd.

Report prepared by

Milan Rajpara

Manager

Gujcot Trade Association